

FREE FLOAT® STEAM TRAP

MODEL SJ3V-X **DUCTILE CAST IRON**

FREE FLOAT STEAM TRAP WITH THERMOSTATIC AIR VENTING

Features

Reliable and durable steam trap with tight shut-off for use on small to medium process equipment. Model for vertical piping installation.

- 1. Self-modulating free float provides continuous, smooth, low-velocity condensate discharge as process loads vary.
- 2. Precision-ground float, constant water seal and threepoint seating design ensure a steam-tight seal, even under no-load conditions.
- 3. Thermostatic capsule (X-element) with "fail open" feature vents air automatically until close to-steam temperature.
- 4. Built-in screen with large surface area ensures extended trouble-free operation.
- 5. Easy, inline access to internal parts simplifies cleaning and reduces maintenance costs.



Pressure Equipment Directive (PED)

Classification according to PED 2014/68/EU fluid group 2

	, , , , , , , , , , , , , , , , , , , ,	3 1
Size	Category	CE marking
DN 15 to 25	_*	Art. 4, Sec. 3 (sound engineering practice), CE marking not allowed

^{*} Manufactured in accordance with sound engineering practice

Specifications

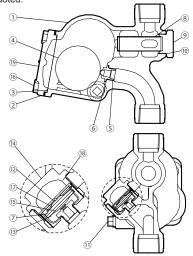
Model	SJ3V-X
Installation	Vertical
Connection	Screwed
Size	½", ¾", 1"
Orifice No.	2, 5, 9, 14, 22
Maximum Operating Pressure (barg) PMO	2, 5, 9, 14, 22
Maximum Differential Pressure (bar) ΔPMX	2, 5, 9, 14, 22
Maximum Operating Temperature (°C) TMO	220
Subcooling of X-element Fill (°C)	up to 6
Type of X-element	C6

PRESSURE SHELL DESIGN CONDITIONS (NOT OPERATING CONDITIONS): Maximum Allowable Pressure (barg) PMA: 22 Maximum Allowable Temperature (°C) TMA: 220 1 bar = 0.1 MPa

CAUTION To avoid abnormal operation, accidents of serious injury, Do Not use slip product to below the conditions quoted. To avoid abnormal operation, accidents or serious injury, DO NOT use this product outside of the specification range

	`	,	'	
No.	Description	Material	DIN*	ASTM/AISI*
1	Body	Ductile Cast Iron EN-GJS-400-18-LT	0.7043	A395
2	Cover	Ductile Cast Iron EN-GJS-400-18-LT	0.7043	A395
3 ^{MR}	Cover Gasket	Fluorine Resin PTFE	PTFE	PTFE
4)F	Float	Stainless Steel SUS316L	1.4404	AISI316L
(5)R	Orifice	_	_	_
6 ^{MR}	Orifice Gasket	Fluorine Resin PTFE	PTFE	PTFE
(7)R	Air Vent Screen	Stainless Steel SUS304	1.4301	AISI304
(8)R	Main Screen	Stainless Steel SUS430	1.4016	AISI430
9	Screen Holder	Cast Stainless Steel SCS2A	1.4027	A743 Gr.CA40
10 ^{MR}	Screen Holder Gasket	Soft Iron SUYP	1.1121	AISI1010
11)	Drain Plug	Carbon Steel SS400	1.0037	A6
(12)R	X-element	Stainless Steel	_	_
(13)R	X-element Guide	Stainless Steel SUS304	1.4301	AISI304
14)	X-element Cover	Cast Stainless Steel A351 Gr.CF8	1.4312	_
(15)R	Air Vent Valve Seat	Stainless Steel SUS420F	1.4028	AISI420F
16)	Cover Bolt	Carbon Steel S45C	1.0503	AISI1045
①7 ^R	Spring Clip	Stainless Steel SUS304	1.4301	AISI304
18 ^{MR}	X-element Cover Gasket	Fluorine Resin PTFE	PTFE	PTFE
(19)	Nameplate	Stainless Steel SUS304	1.4301	AISI304

^{*} Equivalent materials Replacement kits available: (M) maintenance parts, (R) repair parts, (F) float

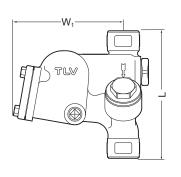


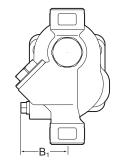


Consulting & Engineering Service

Dimensions

• SJ3V-X Screwed

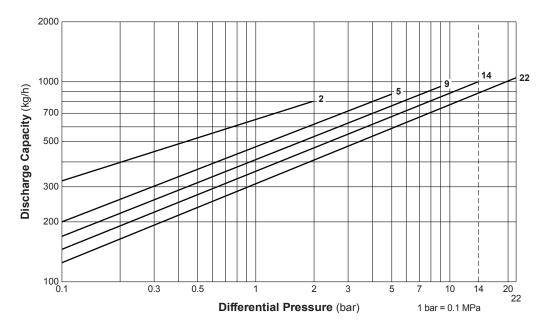




SJ3V-X	Screwed			(mm)
Size	L	W ₁	B ₁	Weight (kg)
1/2"				
3/4"	180	155	70	4.0
1″				

^{*} BSP DIN 2999; other standards available

Discharge Capacity



- 1. Line numbers within the graph are orifice numbers.
- 2. Differential pressure is the difference between the inlet and outlet pressure of the trap.
- 3. Capacities are based on continuous discharge of condensate 6 °C below saturated steam temperature.
- 4. Recommended safety factor: at least 1.5.



DO NOT use this product under conditions that exceed maximum differential pressure, as condensate backup will occur!

Manufacturer

TLV, CO., LTD.
Kakogawa, Japan
is approved by LROA Ltd. to ISO 9001/14001

